

Air Pollutant Emissions in Ireland

1990-2030 May 2024



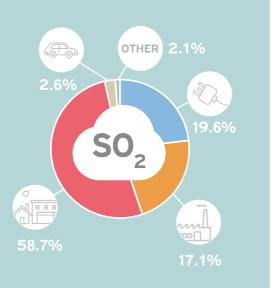


IRELAND'S Air Pollutant Emissions in Ireland 1990-2030

SULPHUR DIOXIDE (SO₂)

Major precursor to acid deposition, which is associated with the acidification of soils and surface waters and the accelerated corrosion of buildings and monuments. Derived from the sulphur in fossil fuels such as coal and oil used in combustion activities.

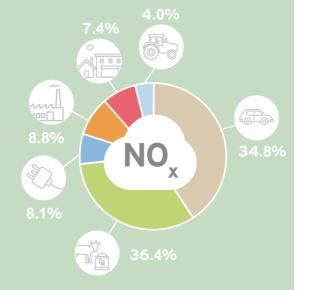
Emissions have decreased by 95% since 1990. Emissions from electricity generation have decreased by 98% and Residential & Commercial emissions have reduced by 85%. Fuel switching and reduced sulphur content of fuels are responsible for reductions.



NITROGEN **OXIDES** (NO_x)

Contribute to acidification of soils and surface waters, ground level ozone formation and excess nitrogen or saturation in terrestrial ecosystems.

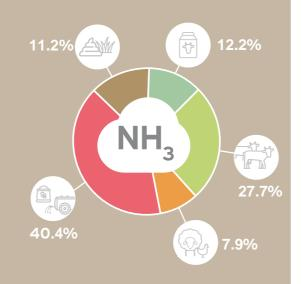
Emissions have reduced by 46% since 1990. Agriculture is largest source accounting for 36% of total emissions due to dung, urine, manures and fertilizer nitrogen application. Transport is the second largest source at 35%. Abatement technology in electricity generation and transport has led to reductions.



AMMONIA (NH₃)

Associated with acid deposition and the formation of secondary particulate matter. The agriculture sector accounts for virtually all (>99%) ammonia emissions in Ireland.

Emissions are 11% per cent higher than in 1990. Animal manures produce about 90 per cent of ammonia emissions in agriculture and chemical fertilisers and transport account for the remainder. National emissions largely determined by cattle population and nitrogen fertilizer use.



Compounds (NMVOC)

Are emitted by a wide array of products including paints, paint strippers, glues, cleaning agents and adhesives. They also arise as a product of incomplete combustion of fuels and from the storage and handling of animal manure and fertilisers in agriculture. Production of food and beverages also an important source.

Emissions are 29% lower than 1990. Agriculture is the largest source accounting for 39%. Production of food and beverages (beer and spirits) accounts for 28%.

PARTICULATE **MATTER < 2.5µm (PM_{2.5})**

There are many sources of particulate matter (dust) including vehicle exhaust emissions, soil and road surfaces, construction works and industrial emissions. Particulate matter can be formed from reactions between different pollutant gases e.g. ammonia. Fine particulate matter PM_{2.5} is responsible for significant negative impacts on human health.

The main source is combustion of fuels in the residential & commercial sectors. Fuel switching from coal and peat to oil and natural gas has resulted in a significant reduction in emissions. However, localised air quality issues exist, which must be addressed.

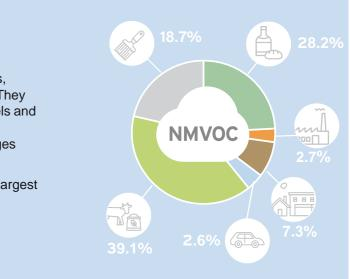
KEY MESSAGES

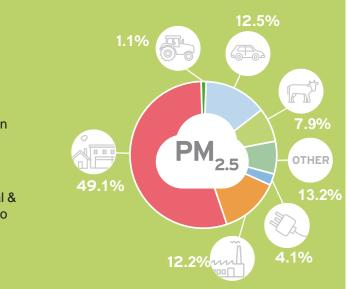
Ireland is compliant with emission reduction commitments for **SO**₂ NO_x PM_{2.5} NM VOC

Emissions of NMVOC need to be addressed in the context of increased emissions from some sectors of the economy.

Ireland is in breach of NH₃ emission reduction commitment and will remain so in the short term. Expansion of the agriculture sector has led to the breach of NHs reduction commitments. Encouraging signs of uptake of NH₃ abatement measures such as low emission spreading techniques at farm level. Further uptake required to meet future emission reduction commitments.







Energy efficiency measures across society, more fuel efficient vehicles REFIT support schemes and smoky coal ban, will have sizeable impacts on reducing emissions into the future.



ENVIRONMENTAL PROTECTION AGENCY

An Ghníomhaireacht um Chaomhnú Comhshaoil PO Box 3000, Johnstown Castle, Co. Wexford, Ireland

Telephone+353 53 916 0600Fax+353 53 916 0699Emailinfo@epa.ieWebsitewww.epa.ieLoCall1890 33 55 99